

Page 2 of 6 Version 1.2 Release Date:2013.06.20

PenMount PM1300A PCI Controller Board Data Sheet

1.0 Product

PenMount 1300A control board is one of the cutting-edge innovations from PenMount. A collectively integrated feature with USB interface supporting 8" to 10.4" projected capacitive touch screens; complemented by the superbly developed PenMount drivers which can be used directly in Windows 8.

PenMount 1300A Control Board uses Microcontroller, which is a capacitive sensing IC designed for AMT Projected Capacitive Input (PCI) touch panel and other projected capacitive touch panel. It is designed for PCI touch screen size up to 10.4". PenMount 1300A Control Board has the programmable filter, gain amplifier; with the functions of single, dual touch; and the gestures of one and two fingers. There are three connectors on this board: two 40 Pins ZIF connectors for PCI touch screen FPC cable, one USB connector for 4-pin USB cable (optional)

2.0 Specifications

- 2.1 Controller part no : P2-04
- 2.2 Supporting Projected Capacitive touch panel size: Projected capacitive type, size is 8" to 10.4"
- 2.3 Interface: USB USB,Full-speed, 12Mbps
- 2.4 ADC resolution: 10bits
- 2.5 Max Touch Line : 30 Driving lines, 23 Sensing line
- 2.6 Sampling rate:>100sps
- 2.7 Operating Voltage: +5V DC
- 2.8 Power Consumption : Typical -- Working Mode : 23.9mA

Idle Mode : 12mA

Sleep Mode : 3mA

- 2.9 RS specification: IEC61000-4-3 Level 2 , Criteria A
- 2.10 CS specification: IEC61000-4-6 Level 2 , Criteria A
- 2.11 Operating temperature: -20°C ~ +70°C
- 2.12 Storage temperature: -40°C ~ +85°C

Note :

Power consumption and sample rate will vary according to different firmware versions.

Website: <u>http://www.penmount.com</u> E-mail: <u>penmount@seed.net.tw</u>

Page 3 of 6 Version 1.2 Release Date:2013.06.20

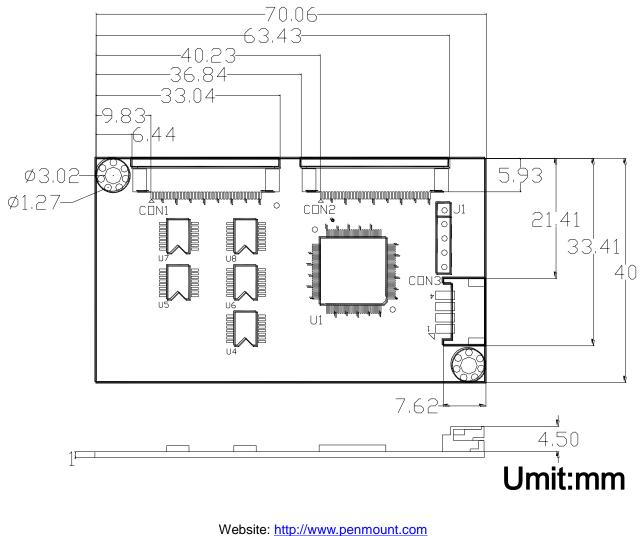
PenMou PenMount PM1300A PCI Controller Board Data Sheet

3.0 Mechanical Drawing

R

3.1 Mechanical size





E-mail: penmount@seed.net.tw

www.braemac.co.uk tel:01925 419090 sales@braemac.co.uk fax:01925 419091

Page 4 of 6 Version 1.2

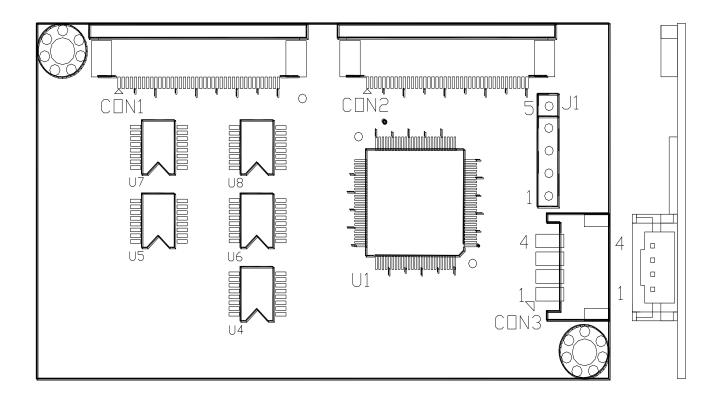
Release Date:2013.06.20 PenMount PM1300A PCI Controller Board Data Sheet Pen

3.2 Touch line pin definition

CON	CON1 40Pin ZIF , PH 0.5mm ; ACES 88707-4001							
PIN	Description	PIN	Description	PIN	Description	PIN	Description	
1	Shield	11	Cap Drive X3	21	Cap Drive X13	31	Cap Drive X23	
2	NC	12	Cap Drive X4	22	Cap Drive X14	32	Cap Drive X24	
3	NC	13	Cap Drive X5	23	Cap Drive X15	33	Cap Drive X25	
4	Ground	14	Cap Drive X6	24	Cap Drive X16	34	Cap Drive X26	
5	NC	15	Cap Drive X7	25	Cap Drive X17	35	Cap Drive X27	
6	Shield	16	Cap Drive X8	26	Cap Drive X18	36	Cap Drive X28	
7	NC	17	Cap Drive X9	27	Cap Drive X19	37	Cap Drive X29	
8	Cap Drive X0	18	Cap Drive X10	28	Cap Drive X20	38	NC	
9	Cap Drive X1	19	Cap Drive X11	29	Cap Drive X21	39	NC	
10	Cap Drive X2	20	Cap Drive X12	30	Cap Drive X22	40	Ground	
CON2 40Pin ZIF , PH 0.5mm ; ACES 88707-4001								
PIN	Description	PIN	Description	PIN	Description	PIN	Description	
1	NC	11	NC	21	Cap Sense Y7	31	Cap Sense Y17	
2	NC	12	Ground	22	Cap Sense Y8	32	Cap Sense Y18	
3	NC	13	NC	23	Cap Sense Y9	33	Cap Sense Y19	
4	NC	14	Cap Sense Y0	24	Cap Sense Y10	34	Cap Sense Y20	
5	NC	15	Cap Sense Y1	25	Cap Sense Y11	35	Cap Sense Y21	
6	NC	16	Cap Sense Y2	26	Cap Sense Y12	36	Cap Sense Y22	
7	NC	17	Cap Sense Y3	27	Cap Sense Y13	37	NC	
8	NC	18	Cap Sense Y4	28	Cap Sense Y14	38	Ground	
9	NC	19	Cap Sense Y5	29	Cap Sense Y15	39	NC	
10	NC	20	Cap Sense Y6	30	Cap Sense Y16	40	Ground	

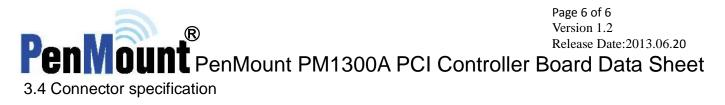
Website: http://www.penmount.com E-mail: penmount@seed.net.tw

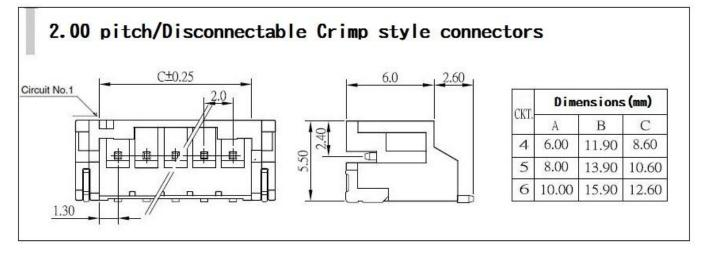
Page 5 of 6 Version 1.2 Release Date:2013.06.20 3.3 Interface pin definition



CON3 / 4PIN / USB					
PIN NO.	DESIGNATION				
1	5VIN				
2	D-				
3	D+				
4	Ground				

Website: <u>http://www.penmount.com</u> E-mail: <u>penmount@seed.net.tw</u>





4.0 Drivers, Utilities

4.1 Drivers:

For USB

Windows 2000, XP, 2003: single touch, mouse driver.

Windows Vista: single touch, inbox driver.

Windows 7,8: dual touch, Inbox driver.

Linux: Ubuntu, Android, other Linux distributions under development.

4.2 Utility:

Firmware adjustment utility is ready for user to fine tune the touch panel sensitivity.

Note :

Drivers, Utilities : all the drivers are available in AMT and PenMount website. The PenMount utilities is also available, contact us

5.0 Others

- 5.1 ROHS compliance: This control board is met ROHS compliance
- 5.2 For EMC protection recommendations please refer to the AMT touch screen integration guides.
- 5.3 Warranty: one year

Website: <u>http://www.penmount.com</u> E-mail: <u>penmount@seed.net.tw</u>

www.braemac.co.uk tel:01925 419090 sales@braemac.co.uk fax:01925 419091